The Annual Quality Assurance Report (AQAR) of the IQAC <u>Directorate of Distance Education</u>

Part – A					
1. Details of the Institution					
1.1 Name of the Institution	Directorate of Distance				
1.2 Address Line 1	II Floor, IMS Building,				
Address Line 2	Khandwa Road, Indore				
City/Town	Indore				
	[]				
State	Madhya Pradesh				
Pin Code	452001				
Institution e-mail address	dde.feedback@gmail.com				
	duc.iccuback@ginan.com				
Contact Nos.	0731-2479288				
Name of the Head of the Institution:	Dr. Jayant Sonwalkar				
Tel. No. with STD Code:	0731-2363902				
Mobile:	09425066985				

Name of the IQAC Co-ordinator:

Mobile:

IQAC e-mail address:

Dr. Manishkant Arya

922969354

dde.iqac@gmail.com

1.3 NAAC Track ID (For ex. MHCOGN 18879) EC/66/RAR/146 dated 21-02-2014

1.4 Website address:

http://www.dauniv.ac.in/new/dde/dde.html

Web-link of the AQAR:

http://www.iqac.dauniv.ac.in/

For ex. http://www.ladykeanecollege.edu.in/AQAR201213.doc

1.5 Accreditation Details

Sl. No.	Cycle	Grade	CGPA	Year of Accreditation	Validity Period
1	1 st Cycle	Four Star		20/09/2000	"Five Years"
2	2 nd Cycle	B grade	2.57 out of 4	16/09/2008	"Five Years"
3	3 rd Cycle	А	3.09	21 .2. 2014	"Five Years"
4	4 th Cycle	N.A	N.A	N.A	N.A

1.6 Date of Establishment of IQAC :

DD/MM/YYYY

21/11/2008

1.7 AQAR for the year (*for example 2010-11*)

2015-2016

1.8 Details of the previous year's AQAR submitted to NAAC after the latest Assessment and Accreditation by NAAC ((for example AQAR 2010-11submitted to NAAC on 12-10-2011)

i. AQAR	Feb 2013 June 2013	(DD/MM/YYYY)4
ii. AQAR	2013-14	(DD/MM/YYYY)
iii. AQAR	2014-15	(DD/MM/YYYY)
iv. AOAR		(DD/MM/YYYY)

Directorate of Distance Education AQAR-2015-16

1.9 Institutional Status	
University	State Central Deemed Private
Affiliated College	Yes No
Constituent College	Yes No
Autonomous college of UGC	Yes No
Regulatory Agency approved Inst	itution Yes No
(eg. AICTE, BCI, MCI, PCI, NCI)	
Type of Institution Co-education	on Men Women
Urban	Rural Tribal
Financial Status Grant-in-	aid UGC 2(f) UGC 12B
Grant-in-ai	d + Self Financing Totally Self-financing
1.10 Type of Faculty/Programme	
Arts Science	Commerce Law PEI (Phys Edu)
TEI (Edu) Engineerin	g Health Science Management
Others (Specify)	
1.11 Name of the Affiliating Univers	ity (for the Colleges) DAVV
1.12 Special status conferred by Cent	tral/ State Government UGC/CSIR/DST/DBT/ICMR etc
Autonomy by State/Central Gov	t. / University University
University with Potential for Exc	vellence UGC-CPE

DST Star Scheme	UGC-CE
UGC-Special Assistance Programme	DST-FIST
UGC-Innovative PG programmes	Any other (<i>Specify</i>)
UGC-COP Programmes	

<u>2. IQAC Composition and Activities</u>

2.1 No. of Teachers	3
2.2 No. of Administrative/Technical staff	1
2.3 No. of students	1
2.4 No. of Management representatives	1
2.5 No. of Alumni	1
2. 6 No. of any other stakeholder and	1
community representatives	
2.7 No. of Employers/ Industrialists	1
2.8 No. of other External Experts	0
2.9 Total No. of members	9
2.10 No. of IQAC meetings held	6
2.11 No. of meetings with various stakeholders:	No. 2 Faculty
Non-Teaching Staff Students	Alumni Others
2.12 Has IQAC received any funding from UGC de	uring the year? Yes No
AQAR-2015-16	Pag

If yes, mention the amount

- 2.13 Seminars and Conferences (only quality related)
 - (i) No. of Seminars/Conferences/ Workshops/Symposia organized by the IQAC

Total Nos.	00 International	National	State	Inst	itution Level	
(ii) Themes						
2.14 Significant Acti	vities and contributio	ns made by IQAC				

2.15 Plan of Action by IQAC/Outcome

The plan of action chalked out by the IQAC in the beginning of the year towards quality enhancement and the outcome achieved by the end of the year *

Plan of Action	Achievements		
* Attach the Academic Calendar of	the year as Annexure.		
Whether the AQAR was placed in stat	utory body Yes No		

Management	Syndicate	Any other body	
Provide the details of t	he action taken		

2.15

Part - B

Criterion – I <u>1. Curricular Aspects</u>

1.1 Details about Academic Programmes

Level of the Programme	Number of existing Programmes	Number of programmes added during the year	Number of self-financing programmes	Number of value added / Career Oriented programmes
PhD				
PG	1	0	1	0
UG				
PG Diploma				
Advanced Diploma				
Diploma				
Certificate				
Others				
Total				
Interdisciplinary				
Innovative				

1.2 (i) Flexibility of the Curriculum: CBCS/Core/Elective option / Open options (ii) Pattern of programmes:

Pattern	Number of programmes
Semester	1
Trimester	
Annual	

 1.3 Feedback from stakeholders*
 Alumni
 Parents
 Employers
 Students

 (On all aspects)
 Mode of feedback :
 Online
 Manual
 Co-operating schools (for PEI)

*Please provide an analysis of the feedback in the Annexure

1.4 Whether there is any revision/update of regulation or syllabi, if yes, mention their salient aspects.

Yes. We have made significant changes in syllabi after termination of the supply of student learning material. We have tried to make syllabi easy to learn and included the possible industrial and business aspects required by the profession.

1.5 Any new Department/Centre introduced during the year. If yes, give details.

No

Criterion – II

2. Teaching, Learning and Evaluation

2.1 Total No. of	Total	Asst. Professors	Associate Professors	Professors	Others
permanent faculty	1			1	

1

2.2 No. of permanent faculty with Ph.D.

2.3 No. of Faculty Positions Recruited (R) and Vacant (V) during the year	Asst.		Associa	ite	Profes	sors	Others		Total	
	Professors		Profess	ors						
	R	V	R	V	R	V	R	V	R	V
	0	4	0	2	0	1			0	7

24

2.4 No. of Guest and **Visiting faculty** and Temporary faculty

2.5 Faculty participation in conferences and symposia:

No. of Faculty	International level	National level	State level
Attended	1		
Presented papers	1		
Resource Persons			

2.6 Innovative processes adopted by the institution in Teaching and Learning:

- 2.7 Total No. of actual teaching days during this academic year
 2.8 Examination/ Evaluation Reforms initiated by the Institution (for example: Open Book Examination, Bar Coding, Double Valuation, Photocopy, Online Multiple Choice Questions)
 2.9 No. of faculty members involved in curriculum restructuring/revision/syllabus development as member of Board of Study/Faculty/Curriculum Development workshop
- 2.10 Average percentage of attendance of students

35 %

Title of the Programme	Total no. of students	Division				
1.08.0000	appeared		I %	II %	III %	Pass %
MBA	206					65

2.11 Course/Programme wise distribution of pass percentage :

2.12 How does IQAC Contribute/Monitor/Evaluate the Teaching & Learning processes:

2.13 Initiatives undertaken towards faculty development NA

Faculty / Staff Development Programmes	Number of faculty benefitted
Refresher courses	
UGC – Faculty Improvement Programme	
HRD programmes	
Orientation programmes	
Faculty exchange programme	
Staff training conducted by the university	
Staff training conducted by other institutions	
Summer / Winter schools, Workshops, etc.	
Others	

2.14 Details of Administrative and Technical staff

Category	Number of Permanent Employees	Number of Vacant Positions	Number of permanent positions filled during the Year	Number of positions filled temporarily
Administrative Staff	0	7	0	4
Technical Staff				

Criterion – III

3. Research, Consultancy and Extension

3.1 Initiatives of the IQAC in Sensitizing/Promoting Research Climate in the institution

3.2 Details regarding major projects NA

	Completed	Ongoing	Sanctioned	Submitted
Number				
Outlay in Rs. Lakhs				

3.3 Details regarding minor projects NA

	Completed	Ongoing	Sanctioned	Submitted
Number				
Outlay in Rs. Lakhs				

3.4 Details on research publications

	International	National	Others
Peer Review Journals	6		
Non-Peer Review Journals			
e-Journals	3		
Conference proceedings			

3.5 Details on Impact factor of publications:

Range	3-6	Average	h-index	Nos. in SCOPUS		
-------	-----	---------	---------	----------------	--	--

3.6 Research funds sanctioned and received from various funding agencies, industry and other organisations

NA

Nature of the Project	Duration Year	Name of the funding Agency	Total grant sanctioned	Received
Major projects				
Minor Projects				
Interdisciplinary Projects				
Industry sponsored				
Projects sponsored by the University/ College				
Students research projects (other than compulsory by the University)				
Any other(Specify)				
Total				

3.7 No. of books published		NA					
	i) Wi	th ISBN No.	Ch	apters in E	dited Bo	oks	
	ii) W	ithout ISBN No	D.				
3.8 No. of University Depa	rtment	s receiving fund	ds from	NA			
UGC-SAP CAS DST-FIST DPE DBT Scheme/funds							
3.9 For colleges NA							
А	utonon INSPI		CPE CE		' Star Scl	neme (specify)	
					5		
3.10 Revenue generated the	rough c	consultancy	NA				
3.11 No. of conferences		Level	International	National	State	University	College
organized by the Institu	ution	Number					
organized by the filstite	111011	Sponsoring agencies					
NA		U					
3.12 No. of faculty served as experts, chairpersons or resource persons 1							
3.13 No. of collaborations International National Any other							
3.14 No. of linkages created during this year NA							
3.15 Total budget for resea	rch for	current year in	lakhs :				
From Funding agency From Management of University/College 5 Lac							
From Funding agency		From	Management of	University	/College	5 Lac	

12

3.16 No. of patents received this year NA

Type of Patent		Number
National	Applied	
	Granted	
International	Applied	
	Granted	
Commercialised	Applied	
	Granted	

3.17 No. of research awards/ recognitions received by faculty and research fellows Of the institute in the year **NA**

Total	International	National	State	University	Dist	College

3.18 No. of faculty from the Institution
who are Ph. D. Guides
and students registered under them16

3.19 No. of Ph.D. awarded by faculty from the Institution

3.20 No. of Research scholars receiving the Fellowships (Newly enrolled + existing ones)

	JRF		SRF	Project Fellows	Any other	
3.21 No.	of students l	Participated	l in NSS events:	NA		
				University level	State level	
				National level	International level	
3.22 No.	of students	participate	d in NCC events	s: NA		
				University level	State level	
				National level	International level	
3.23 No.	of Awards	won in NSS	5: NA			
				University level	State level	
				National level	International level	

3.24 No. of Awards won in NCC: NA

		Univ	versity level		State level	
		Nati	onal level		International level	
3.25 No. of Extension activi	ties organiz	zed NA				
University forum		College forum				
NCC		NSS		Any	v other	

3.26 Major Activities during the year in the sphere of extension activities and Institutional Social Responsibility

- •
- •

Criterion – IV 4. Infrastructure and Learning Resources

4.1 Details of increase in infrastructure facilities:

- 1. DDE is located in a block of IMS building (DDE block contain 1 conventional Director Room + 2100 Sq. Ft. office area. + Content (academic material) stock room + 7600 Sq. Ft. Faculty area).
- 2. Class rooms of IMS are being used for the DDE classes on Sundays.

Facilities	Existing	Newly created	Source of Fund	Total
Campus area				
Class rooms				
Laboratories				
Seminar Halls				
No. of important equipments purchased $(\geq 1-0 \text{ lakh})$ during the current year.				
Value of the equipment purchased during the year (Rs. in Lakhs)				
Others				

4.2 Computerization of administration and library

- 1. DDE employees are using computer system to various documentation works and to communicating the notifications to students through bulk SMS facility.
- 2. DDE uses electronic databases and e-journals through central library network.
- **3.** DDE uses electronic content in form of CD and DVD for teaching and knowledge sharing.

4.3 Library services:

1. DDE uses electronic databases and e-journals through central library network.

	Existing		Newl	y added	Total	
	No.	Value	No.	Value	No.	Value
Text Books						
Reference Books						
e-Books						
Journals						
e-Journals						
Digital Database						
CD & Video						
Others (specify)						


	Total Computers	Computer Labs	Internet	Browsing Centres	Computer Centres	Office	Depart- ments	Others
Existing	4	NA	All the 4 compute rs connect ed with Wired and Wi- Fi	NA	NA	4		
Added								
Total	4		4			4		

4.4 Technology up gradation (overall)

4.5 Computer, Internet access, training to teachers and students and any other programme for technology upgradation (Networking, e-Governance etc.)

Wi-Fi is available to all in the campus. Students can use this facility through their authentication ID issued by central computer center.

- 4.6 Amount spent on maintenance in lakhs :
 - i) ICT
 - ii) Campus Infrastructure and facilities
 - iii) Equipments
 - iv) Others



Total :

Criterion – V 5. Student Support and Progression

5.1 Contribution of IQAC in enhancing awareness about Student Support Services

IQAC contributed in enhancing students' awareness about the services provided to them and its benefits.

5.2 Efforts made by the institution for tracking the progression

Timely feedback is taken from the students about the delivery of services and possible improvements expected by them.

5.3 (a) Total Number of students

	UG	PG	Ph. D.	Others
	00	187	00	00
te	¢	7		

(b) No. of students outside the state

(c) No. of international students

Men 00 Women



	Last Year					This Year					
General	SC	ST	OBC	Physically Challenged	Total	General	SC	ST	OBC	Physically Challenged	

Demand ratio

Dropout %


5.4 Details of student support mechanism for coaching for competitive examinations (If any)

NA	
No. of students beneficiaries	

5.5 No. of students qualified in these examinations

NET	SET/SLET	GATE	CAT	
IAS/IPS etc	State PSC	UPSC	Others	


5.6 Details of student counselling and career guidance



5.7 Details of campus placement NA

	On campus		Off Campus
Number of Organizations Visited	Number of Students Participated	Number of Students Placed	Number of Students Placed

5.8 Details of gender sensitization programmes NA



5.9 Students Activities NA

5.9.1 No. of students participated in Sports, Games and other events

State/ University level		National level	International level	
No. of students particip	ated in cu	ltural events		
State/ University level		National level	International level	

5.9.2 No. of medals /awards won by students in Sports, Games and other events NA



Directorate of Distance Education	AQAR-2015-1
-----------------------------------	-------------

Sports : State/ University level	National level	International level	
Cultural: State/ University level	National level	International level	
5.10 Scholarships and Financial Support NA			

	Number of students	Amount
Financial support from institution		
Financial support from government		
Financial support from other sources		
Number of students who received International/ National recognitions		

5.11 Student organised / initiatives NA

Fairs	: State/ University level		National level	International level	
Exhibition	: State/ University level		National level	International level	
5.12 No	of social initiatives under	rtaken by	the students		
5.13 Majo	r grievances of students (i	f any) red	ressed:		

Criterion – VI

6. Governance, Leadership and Management

6.1 State the Vision and Mission of the institution

Institution's Vision

To create and disseminate knowledge to get the deprived and working professionals.

Institution's Mission

To make available quality education to develop professionals.

Institutional Value

Fully committed to help students succeed.

6.2 Does the Institution has a management Information System

NO

6.3 Quality improvement strategies adopted by the institution for each of the following:

6.3.1 Curriculum Development

Curriculum Development is done every year. DDE invites the suggestions from stakeholders and makes necessary changes according to the suggestion after reviewing them by a committee.

6.3.2 Teaching and Learning

Constant feedback is taken about the teaching and learning. Actions have been taken against the teachers who were not able to deliver the content is lucid manner. Two faculty members were changed in between the semester.

6.3.3 Examination and Evaluation

Students contribute is fixing exam schedule. Evaluation is done in strict confidence.

6.3.4

The only faculty member Dr. Sonwalkar is actively involved in the research and presentations in the conferences. He published 9 papers and presented papers in 2 international conferences

6.3.5 Library, ICT and physical infrastructure / instrumentation

University library is used by the students of the department and teaching material is provided to them.

6.3.6 Human Resource Management

Department is running short of human resources.

6.3.7 Faculty and Staff recruitment

Request has been forwarded to the university for the recruitment of the faculty and staff for the department.

6.3.8 Industry Interaction / Collaboration

Visiting faculty members are from industry and constant interaction is done with the industry experts.

6.3.9 Admission of Students

Students are admitted through centralized admission process followed form filling via MP Online (<u>www.mponline.gov.in</u>) and counseling on the basis of merit list.

6.4 Welfare schemes for

TeachingAs per universityNon teachingAs per universityStudentsAs per university

6.5 Total corpus fund generated

Over Rs.1,00,00,000 in 2015-16

6.6 Whether annual financial audit has been done

Yes No

0.7	wnetner	Academic	and Admi	instrative A	uait (AAA)	nas been do	ne?

(7 Whather Academic and Administrative Audit (AAA) has been done?

Audit Type	External		Internal	
	Yes/No	Agency	Yes/No	Authority
Academic	No			
Administrative	NO			

6.8 Does the University/ Autonomous College declares results within 30 days?

For UG Programmes

Yes	No	

For PG Programmes



6.9 What efforts are made by the University/ Autonomous College for Examination Reforms?

Exams are done at highest of the quality

6.10 What efforts are made by the University to promote autonomy in the affiliated/constituent colleges?

Yes

Autonomy is provided to the department by the university

6.11 Activities and support from the Alumni Association

Alumni feedback is taken on syllabus and course improvement.

6.12 Activities and support from the Parent – Teacher Association

NA

6.13 Development programmes for support staff

NA

6.14 Initiatives taken by the institution to make the campus eco-friendly

Plantation was done

Criterion – VII

7. <u>Innovations and Best Practices</u>

7.1 Innovations introduced during this academic year which have created a positive impact on the functioning of the institution. Give details.

Best management faculties with extensive industrial and academic experience and interdisciplinary knowledge are associated with department as visiting faculties.

7.2 Provide the Action Taken Report (ATR) based on the plan of action decided upon at the beginning of the year

All classes were held in time, counselling sessions conduction to the required number and examination conducted in time.

7.3 Give two Best Practices of the institution (please see the format in the NAAC Self-study Manuals)

- 1. With very small academic and non-academic personnel, DEE economically performed well. Systems were defined and set in order for the performance of the department to expected lecel
- New papers and materials are generated keeping in mind the innovation taken place in the industry and research. Keeping in mind, the students' linguistic problems, two papers namely *English Language and Communication Skill* and *Business Communication* have been introduced.
- 3. Videos of the top faculty members from around the world are shown and shared with the students in the classes

7.4 Contribution to environmental awareness / protection

Other than the paper of the environment manager, other semesters students are made aware about environmental issue through lectures and seminars

7.5 Whether environmental audit was conducted? No

7.6 Any other relevant information the institution wishes to add. (for example SWOT Analysis)

Some of the healthy practices of the year are:

- Guidance and Counselling
- Maximum number of counselling sessions for distance Education students in the country
- Availability of online teaching material
- Availability of online videos
- Interaction with the industry
- Feedback from all the stakeholders
- Continuous improvement in teaching and in examination standard
- Use of SMS services for every information to the students

8. Plans of institution for next year

The future plan of the department is as follow:

- Hiring of faculty members and non academic staff members.
- Development of our own teaching and learning material by following possible pedagogical and andragogical aspects of teaching and learning processes.
- Establishment of E-learning center for distance education students with 24X7 supports.

Name _____

Name Dr. Jayant Sonwalkar

Johnsalker

Signature of the Coordinator, IQAC

Signature of the Chairperson, IQAC